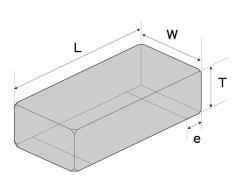
Spec Sheet

Wire-wound Chip Inductors for Signal Lines (LB series M type)

LBM2016TR22J



Features

- Item Summary

0.22uH±5%, 0.52A, 0806/2016 (EIA/JIS)

- Lifecycle Stage
- Mass Production
- Standard packaging quantity (minimum)
 Taping Embossed 2000pcs

Products characteristics table

Inductance	0.22 uH ± 5 %
Case Size (EIA/JIS)	0806/2016
Rated Current (max)	0.52 A
DC Resistance (max)	0.26 Ω
DC Resistance (typ)	0.2 Ω
Q (min)	30
LQ Measuring Frequency	25.2 MHz
Self Resonant Frequency (min)	450 MHz
Operating Temp. Range	-40 to +105 ℃ (Including-self-generated heat)
Temperature characteristic (Inductance change)	± 5 %
RoHS2 Compliance (10 subst.)	Yes
REACH Compliance (173 subst.)	Yes
Halogen Free	Yes
Soldering	Reflow

External Dimensions

Dimension L	2.0 ±0.2 mm
Dimension W	1.6 ±0.2 mm
Dimension T	1.6 ±0.2 mm
Dimension e	0.5 ±0.2 mm

The data is reference only. Electrical characteristics vary depending on environment or measurement condition. TAIYO YUDEN reserves the right to make change to the Date at any time without notice. Before making final selection, please check product specification.

TAIYO YUDEN

2017.05.03

unit : inch

Wire-wound Chip Inductors for Signal Lines (LB series M type)

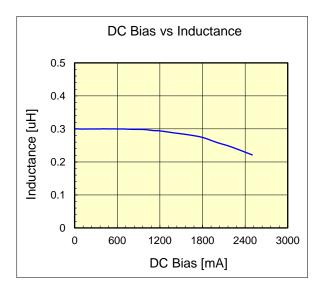
Dimension

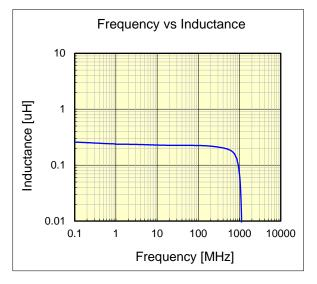
LBM2016TR22J

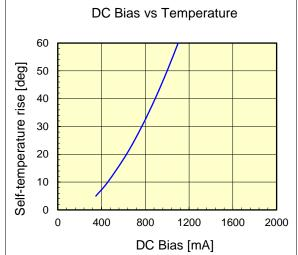


Length :	2.0 +	/- 0.2	(0.0	79 +/- 0.008)			
Width :	1.6 +	/- 0.2	(0.00	63 +/- 0.008)			
Height :	1.6 +/- 0.2		(0.00	63 +/- 0.008)			
Inductance :	0.22	ul	H (test	freq at 25.2MHz)			
DC Resistance :	0.2	/ 0.2	26 ohi	m (typ / max)			
Rated Current :	520	m	A				
Rated current typical : 10% reduction from initial L value.							
and Temperature will rise by 20 deg C							

unit : mm







The data is reference only. Electrical characteristics vary depending on environment or measurement condition. TAIYO YUDEN reserves the right to make change to the data at any time without notice. Before making final selection, please check product specification.