

## 32-01/R5C-AQSC

#### Features

- . High Flux Output.
- . Designed for High Current Operation.
- . Low Thermal Resistance.
- . Low Profile.
- . Packaged in Tubes for Use with Automatic
- Insertion Equipment.
- . The product itself will remain within RoHS compliant version.



### Descriptions

This revolutionary package design allows the light designer to reduce the number of LEDs required and provide a more uniform and unique illuminated appearance than with other LED solutions. This is possible through the efficient optical package design and high-current capabilities.

The low profile package can be easily coupled with reflectors or lenses to efficiently distribute light and provide the desired light appearance.

### Applications

- . Automotive Lighting
- . Electronic Signs and Signals
- . Special Lighting application

### **Device Selection Guide**

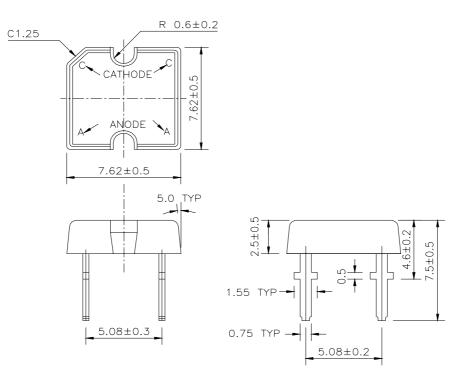
PART NO.	C		
	Material	<b>Emitted</b> Color	Lens Color
32-01/R5C-AQSC	AlGaInP	Brilliant Red	Water Clear

http://www.everlight.com Established date: 02-16-2006



## 32-01/R5C-AQSC

# **Package Dimensions**



Notes:

1.An epoxy meniscus may extend about 1.5mm(0.059") down the leads

2.Tolerances unless dimensions ±0.25mm

#### Absolute Maximum Ratings (Ta=25 )

Parameter	Symbol	Rating	Units
Continuous Forward Current	$I_{\rm F}$	70	mA
Peak Forward Current(Duty 1/10 @ 1KHZ)	I <sub>FP</sub>	160	mA
Reverse Voltage	V <sub>R</sub>	5	V
Operating Temperature	T <sub>opr</sub>	-40 ~ +100	
Storage Temperature	T <sub>stg</sub>	-40 ~ +100	
Soldering Temperature(T=5 sec)	T <sub>sol</sub>	$260 \pm 5$	
LED Junction Temperature	Tj	115	
Power Dissipation	P <sub>d</sub>	220	mW
Electrostatic Discharge	ESD	2K	V

Everlight Electronics Co., Ltd. Device number:DLE-302-020 http://www.everlight.com Established date: 02-16-2006 Rev. 1 Page: 2 of 6 Established by: Eddie Huang

# 32-01/R5C-AQSC

### Electro-Optical Characteristics (Ta=25)

Parameter	Symbol	Min.	Тур.	Max.	Condition	Unit
Total Flux	v	3600	4000	7150	IF=70mA	mlm
Viewing Angle	2 1/2		130		IF=70mA	deg
Peak Wavelength	р		632		IF=70mA	nm
Dominant Wavelength	d	622	624	630	IF=70mA	nm
Spectrum Radiation Bandwidth			20		IF=70mA	nm
Forward Voltage	VF	2.1	2.6	3.1	IF=70mA	V
Reverse Current	IR			10	Vr=5V	μΑ

#### Rank

32-01/R5	C-AQSC	(1)		(2)		(3)		
	(1) VF(V)	)	(2) d(nm)		(3) v(mlm)		ı)	
Bin	Min	Max	Bin	Min	Max	Bin	Min	Max
3	2.1	2.3	2	622	626	Q	3600	4500
4	2.3	2.5	3	626	630	R	4500	5650
5	2.5	2.7				S	5650	7150
6	2.7	2.9						
7	2.9	3.1						

\*Measurement Uncertainty of Forward Voltage : ±0.1V

\*Measurement Uncertainty of Luminous Intensity: ±10%

\*Measurement Uncertainty of Dominant Wavelength ±1.0nm

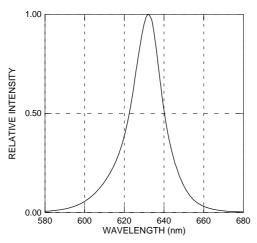
Everlight Electronics Co., Ltd. Device number:DLE-302-020 http://www.everlight.com Established date: 02-16-2006 Rev. 1Page: 3 of 6Established by: Eddie Huang



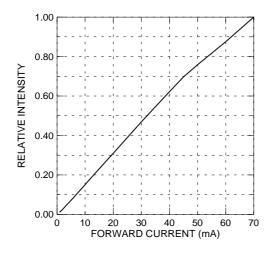
### 32-01/R5C-AQSC

#### **Typical Electro-Optical Characteristics Curves**

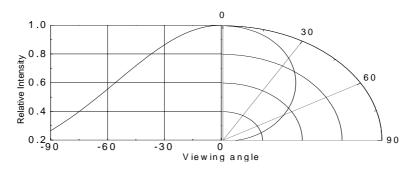
**Relative Intensity vs. Wavelength** 



**Relative Intensity vs. Forward Current** 

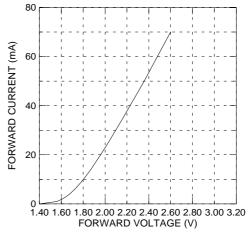


Relative Intensity vs. Angle Displa

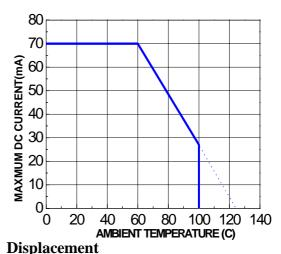


Everlight Electronics Co., Ltd. Device number:DLE-302-020 http://www.everlight.com Established date: 02-16-2006 Rev. 1Page: 4 of 6Established by: Eddie Huang

#### Forward Current vs. Forward Voltage



Forward Current vs. Ambient Temp.



## 32-01/R5C-AQSC

## **Packing Quantity Specification**

- (1) 60 pcs/1 tube, 30 tubes/1 small inside box, 12 small inside boxes/1 outside box
- (2) 60 pcs/1 tube, 105 tubes/1 big inside box, 4 big inside boxes/1 outside box

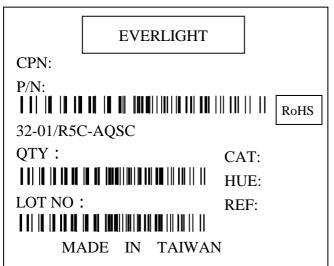
### Label Form Specification

(1)Tube Label Form

 PART NO: 32-01/R5C-AQSC
 QTY: 60

 LOT NO:
 CAT:

(2)Box Label Form



PART NO: Everlgiht's Production Number QTY: Packing Quantity LOT NO: Lot Number CAT: Ranks of Forward Voltage, Dominant Wavelength and Total Flux CPN: Customer's Production Number P/N : Production Number HUE: Reference REF: Reference MADE IN TAIWAN: Production Place

http://www.everlight.com Established date: 02-16-2006 Rev. 1Page: 5 of 6Established by: Eddie Huang

## 32-01/R5C-AQSC

#### Notes

- 1. Above specification may be changed without notice. EVERLIGHT will reserve authority on material change for above specification.
- 2. When using this product, please observe the absolute maximum ratings and the instructions for using outlined in these specification sheets. EVERLIGHT assumes no responsibility for any damage resulting from use of the product which does not comply with the absolute maximum ratings and the instructions included in these specification sheets.
- 3. These specification sheets include materials protected under copyright of EVERLIGHT corporation. Please don't reproduce or cause anyone to reproduce them without EVERLIGHT's consent.
- 4. Soldering Condition

Careful attention should be paid during soldering. When soldering, leave more then 3mm from solder joint to case, and soldering beyond the base of the tie bar is recommended.

Avoiding applying any stress to the lead frame while the LEDs are at high temperature particularly when soldering.

Recommended soldering conditions:

Hand Soldering		DIP Soldering		
Temp. at tip of iron	400 Max. (30W Max.)	Preheat temp.	100 Max. (60 sec Max.)	
Soldering time	3 sec Max.	Bath temp.	265 Max.	
Distance	3mm Min.(From solder joint	Bath time.	5 sec Max.	
	to case)			
		Distance	3mm Min.	

EVERLIGHT ELECTRONICS CO., LTD. Office: No 25, Lane 76, Sec 3, Chung Yang Rd, Tucheng, Taipei 236, Taiwan, R.O.C *Tel:* 886-2-2267-2000, 2267-9936 *Fax:* 886-2267-6244, 2267-6189, 2267-6306 *http:\\www.everlight.com* 

http://www.everlight.com Established date: 02-16-2006 Rev. 1 Page: 6 of 6

Established by: Eddie Huang